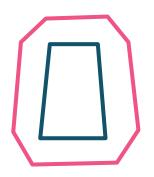

HOW TO DRAW GEMSTONES

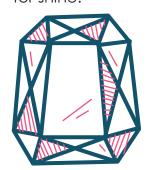
Learn how to draw beautiful, sparkly gemstones with these step-by-step drawing instructions!

- Draw a geometric shape. Any kind of shape with straight lines will do!
- 2. Draw a bigger geometric shape around the first one. It can be a different number of sides!
- Draw connecting lines between the two shapes.
- 4. Add some shading in some of the sections you've created and put a couple of diagonal lines in the center for shine.









5. That's it!





